Near infrared (NIR) transfacial led therapy Light Modulation<sup>®</sup> (LM) a new adjuvant treatment in postsurgical and chronic periodontal patients



#### Giovanni Mauro MD, DDS

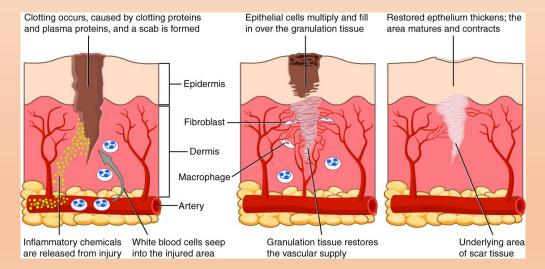
Visiting Professor University of Parma Master in Aesthetic Medicine

#### **Pierluigi Casella DDS**

Visiting Professor University of Parma Active member AIOP


NIR technology is recommended since many years to support cutaneous repair of wound healing, based on the well known rationale that infrared light may stimulate cell activity and promote tissue repair.





Wound Healing

NIR and Red led technology used since many years in Aesthetic Medicine, may also represent a safe and effective method to prevent and cure skin aging.





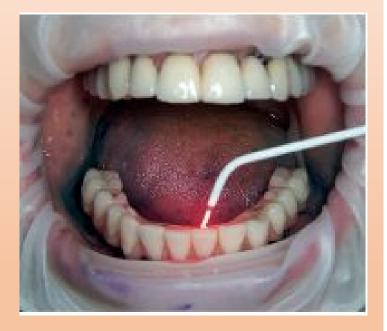
Red led technology was marketed as a potential aid in treatment of periodontal diseases by reduction of inflammatory cytokines, direct interaction with Porphyromonas Gingivalis or via photosensitization (photodynamic therapy).





Drawbacks with red led are:

- due to short penetration of red led light there is a need for intraoral devices (sterilization)
- as near as possible, almost an in-pocket approach is mandatory
- a tooth by tooth procedure is advisable
- operator dependent, time consuming protocol is needed.



## Chronic periodontal patients' management can be a demanding problem in the dental office:

 Adjunctive procedures to periodontal therapy, such as locally delivered or systemic antibiotics have been evaluated.

Although the adjunctive use of antibiotics may be effective in the elimination of periodontal germs, the frequent use of antibiotics could lead to side effects or to the development of bacterial resistance

## Chronic periodontal patients' management can be a demanding problem in the dental office:

 As a matter of fact, SRP alone may fail to eliminate subgingival bacteria located in inaccessible areas to periodontal instruments.

 Surgical dental patients, perio or not, can sometimes complain a difficult post-op downtime, that cannot be always managed with drugs. Near infrared led light (NIR) has been suggested as an adjuvant therapy in the periodontal disease and in post-op oral surgery management



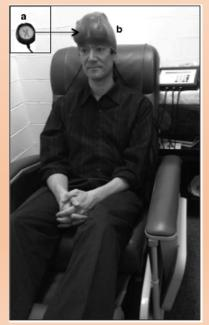
The rationale behind the use of infrared led devices is the heat generation, the increase in microcirculation and the stimulation of fibroblasts healing responses, namely reparation processes.  Many of the surgical and non surgical therapeutical procedures in periodontal treatment deal with a mechanical removal of a pathogenetic cause of disease, in other words the bacteria involved.

By doing so, a damage occurs in the tissues, that slowly heal spontaneously.

The infrared light helps to speed the process by enhancing the healing response stimulating the fibroblasts and microcirculation, in the same way as it does in the skin when it is applied superficially.

# Extraoral sources of infrared led lights are really capable to cross soft and hard cranial structures.

Recently, interesting neurological studies were performed for treating brain injuries. They showed that cognitive functions can be improved by the application of infrared led light with transcranial headsets. Researchers measured a real increase of blood flow in brain lobes.



from Naeser et al, 2014



from Naeser et al, 2011

## **Clinical Study**

We tested the hypothesis that an extraoral source of infrared led light can be a valid support to our standardized periodontal and surgical therapy.



pre-surgery





post-surgery

# **Materials and Methods**

### ENTRY CRITERIA



#### 1) Perio group:

- common gengivitis: 10 patients
- chronic periodontitis in maintenance: 10 patients

#### 2) surgery group

 (perio surgery, wisdom tooth surgery, dental surgery, oral surgery): 10 patients

## **Materials and Methods**

# NIR THERAPY



Light Modulation<sup>®</sup> (LM) Tecnology average applications

1 session t-0, immediately after causal treatment
+
1 session per week for 1 month

= 5 treatments

Re-evaluation at week 5, data collection and comparison

## **Methods**

Light Modulation<sup>®</sup> (LM) \_ Espansione Group, Bologna, Italy Perio group – chronic periodontits *Protocol:* 

PSR 0 : prevention light protocol

- 2 Light Modulation<sup>®</sup> (LM) sessions of 20', each 10 days

**PSR 1**: prevention medium protocol

- 3 Light Modulation<sup>®</sup> (LM) sessions of 20', each 10 days, the first one after the US seance

PSR 2: prevention intensive protocol

- 4 Light Modulation<sup>®</sup> (LM) sessions of 20', the first one after the US seance, the other each 10 days during the periodontal therapies

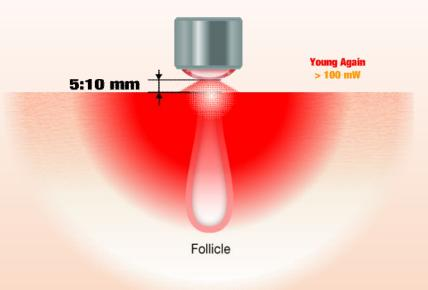
PSR 3 to 4: adjuvant protocol to

- Mechanical non surgical therapy (US + FS)
- Pharmacological therapy
- Surgical therapy

- 6 Light Modulation<sup>®</sup>(LM) sessions of 20', each 7 days, the first one after the US seance during the periodontal therapies

## **Results**

#### Surgical patients:



- Post surgical healing time was of 5 days on average, post-op oedema and inflammation were reduced accordingly.
- Post operative pain was significantly reduced: 1-2 points on a 10 points VAS score.

## Conclusions

- IR led lights can be safely administered extraorally without losing their efficacy in accelerating oral post-surgical healing processes and in helping therapeutical periodontal procedures alike.
- A better oral hygiene by the patient can thus be obtained with decreased levels of inflammation and bleeding.



## Conclusions

Many advantages of an extraoral approach of an IR device can be appreciated:

- Clean procedure
- No need for operator to standby (treatment self-administration, time saving)
- All teeth can be treated simultaneously

# **Bibliography**

•Mak MC, Cheing GL. Immediate effects of monochromatic infrared energy on microcirculation in healthy subjects. Photomed Laser Surg. 2012 Apr;30(4):193-9.

•Naeser MA, Zafonte R, Krengel MH, Martin PI, Frazier J, Hamblin MR, Knight JA, Meehan WP 3rd, Baker EH. Significant improvements in cognitive performance post-transcranial, red/near-infrared light-emitting diode treatments in chronic, mild traumatic brain injury: open-protocol study. J Neurotrauma. 2014 Jun 1;31(11):1008-17.

•Naeser MA, Saltmarche A, Krengel MH, Hamblin MR, Knight JA. Improved cognitive function after transcranial, light-emitting diode treatments in chronic, traumatic brain injury: two case reports. Photomed Laser Surg. 2011 May;29(5):351-8.

•Slot DE, Jorritsma KH, Cobb CM, Van der Weijden FA. The effect of the thermal diode laser (wavelength 808-980 nm) in non-surgical periodontal therapy: asystematic review and meta-analysis. J Clin Periodontol. 2014 Jul;41(7):681-92

•Faria PE, Felipucci DN, Simioni AR, Primo FL, Tedesco AC, Salata LA. Effects of Photodynamic Process (PDP) in Implant Osseointegration: A Histologic and Histometric Study in Dogs. Clin Implant Dent Relat Res. 2014 Feb 7

•Bassir SH, Moslemi N, Jamali R, Mashmouly S, Fekrazad R, Chiniforush N, Shamshiri AR, Nowzari H. Photoactivated disinfection using lightemitting diode as an adjunct in the management of chronic periodontitis: a pilot double-blind split-mouth randomized clinical trial. J Clin Periodontol. 2013 Jan;40(1):65-72.

•Heitz-Mayfield LJ, Lang NP. Surgical and nonsurgical periodontal therapy. Learned and unlearned concepts. Periodontol 2000. 2013 Jun;62(1):218-31.

•Mongardini C, Di Tanna GL, Pilloni A. Light-activated disinfection using a light-emitting diode lamp in the red spectrum: clinical and microbiological short-term findings on periodontitis patients in maintenance. A randomized controlled split-mouth clinical trial. Lasers Med Sci. 2014 Jan;29(1):1-8.

•Taradaj J, Halski T, Kucharzewski M, Urbanek T, Halska U, Kucio C. Effect of Laser Irradiation at Different Wavelengths (940, 808, and 658 nm) on Pressure Ulcer Healing: Results from a Clinical Study. Evid Based Complement Alternat Med. 2013;2013:960240.

•Webb C, Dyson M. The effect of 880 nm low level laser energy on human fibroblast cell numbers: a possible role in hypertrophic wound healing. J Photochem Photobiol B. 2003 Apr;70(1):39-44